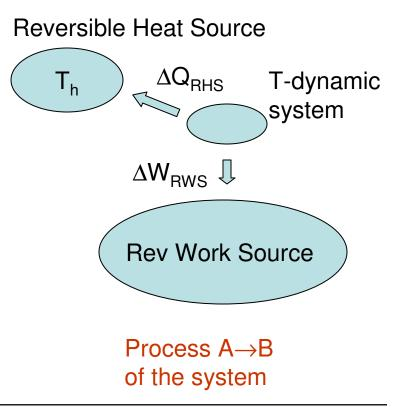
Summary of heat engines so far

- A thermodynamic system in a process connecting state A to state B

- In this process, the system can do work and emit/absorb heat

- What processes maximize work done by the system?

- We have proven that reversible processes (processes that do not change the total entropy of the system and its environment) maximize work done by the system in the process $A \rightarrow B$

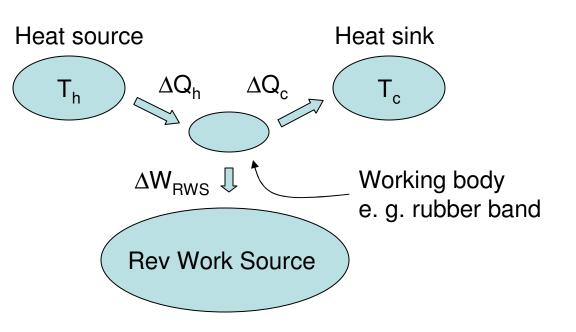


Cyclic Engine

-To continuously generate work, a heat engine should go through a cyclic process.

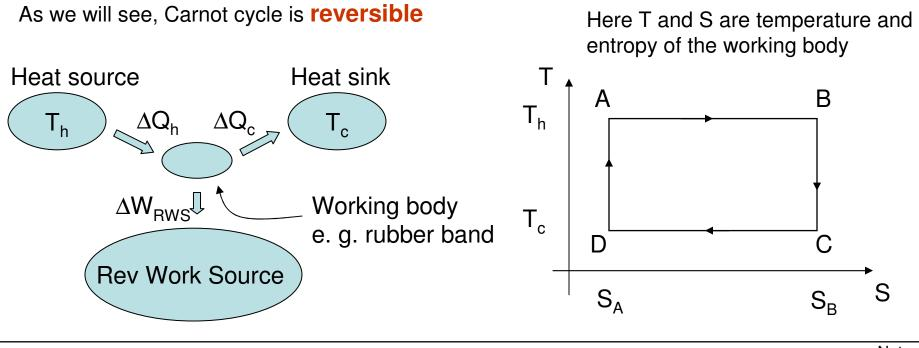
- Such an engine needs to have a heat source and a heat sink at different temperatures.

- The net result of each cycle is to extract heat from the heat source and distribute it between the heat transferred to the sink and useful work.

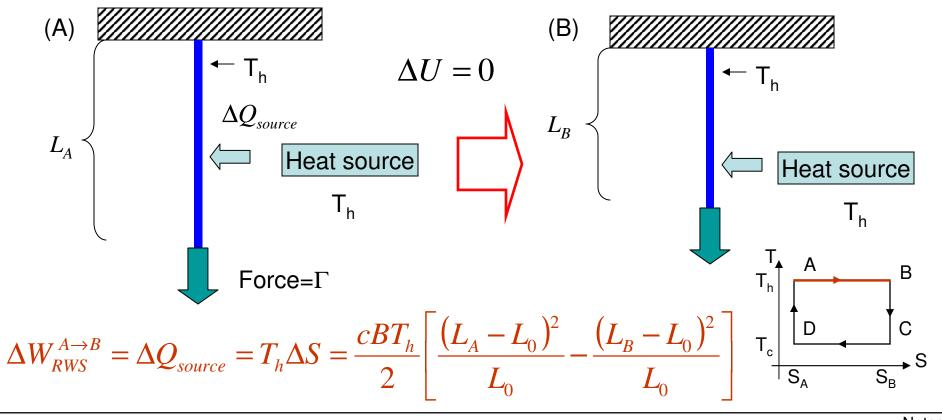


Carnot cycle

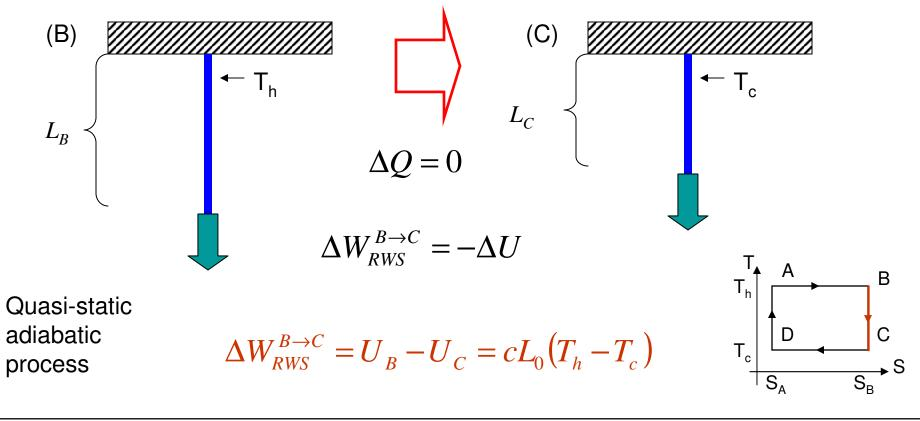
As an example, we will consider a particular cycle consisting of two isotherms and two adiabats called the Carnot cycle applied to a rubber band engine.



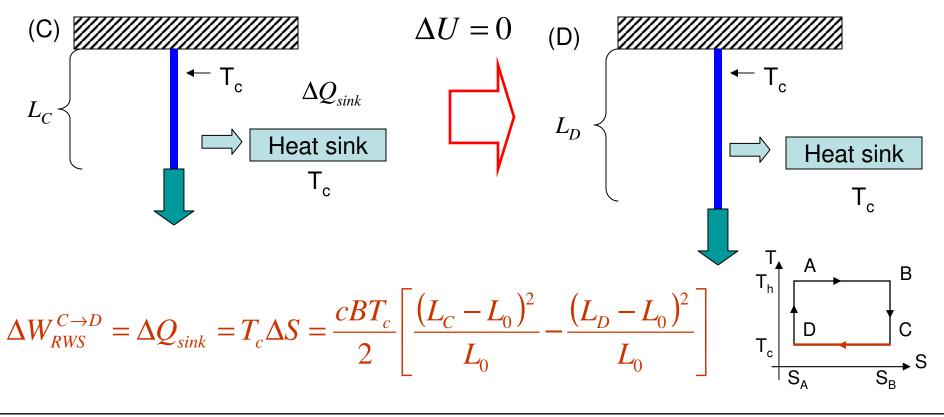
1. Carnot Cycle: Isothermal Contraction



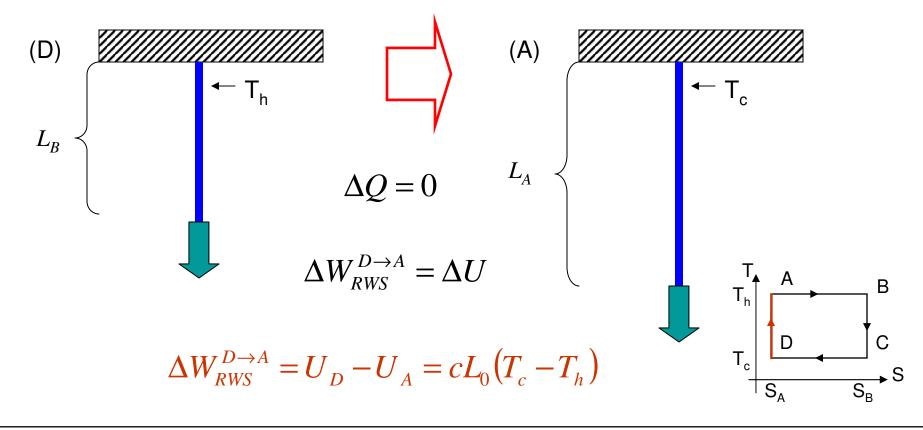
2. Carnot Cycle: Adiabatic Contraction



3. Carnot Cycle: Isothermal Expansion



4. Carnot Cycle: Adiabatic Expansion



Carnot Cycle: Summary

Total work done in one cycle:

$$\Delta W_{RWS} = \Delta Q_{source} + \Delta Q_{sink} + cL_0(T_h - T_c) + cL_0(T_c - T_h) = \Delta Q_{source} + \Delta Q_{sink}$$

where

$$\Delta Q_{source} = \frac{cBT_h}{2} \left[\frac{(L_A - L_0)^2}{L_0} - \frac{(L_B - L_0)^2}{L_0} \right] \qquad \Delta Q_{sink} = \frac{cBT_c}{2} \left[\frac{(L_C - L_0)^2}{L_0} - \frac{(L_D - L_0)^2}{L_0} \right]$$

Carnot engine is reversible because each of the four parts of the cycle is reversible!

Exercise: show that adiabatic expansion of a rubber band where all internal energy goes into work is a reversible process. Note that spontaneous adiabatic contraction (non-quasistatic) where internal energy does not change is irreversible!

Heat Engine Efficiency

Efficiency can be defined for a cyclic engine

Efficiency of a cyclic engine is defined as the ratio of the net work done in a cycle to the net amount of heat extracted from the hot body in one cycle



For Carnot engine:

$$\frac{\Delta W_{RWS}}{\Delta Q_{source}} = 1 + \frac{\Delta Q_{sink}}{\Delta Q_{source}} = 1 - \frac{T_c}{T_h} \frac{(L_A - L_0)^2 - (L_B - L_0)^2}{(L_D - L_0)^2 - (L_C - L_0)^2} = 1 - \frac{T_c}{T_h}$$

Exercise: show that this is correct

Note that since all reversible engines do the same work (maximum), they have the same efficiency (e. g. same as Carnot engine).

Heat Engine Efficiency

A

T_h

There is a simpler way to calculate Carnot engine efficiency using the (S,T) plot of the Carnot cycle.

$$\Delta W_{RWS} = \Delta Q_{source} + \Delta Q_{sink}$$
Since $\Delta Q_{source} = T_h (S_B - S_A) = T_h \Delta S$

$$\Delta Q_{source} = T_c (S_A - S_B) = -T_c \Delta S$$
We obtain $\Delta W_{RWS} = (T_h - T_c) \Delta S$

$$\varepsilon = \frac{\Delta W_{RWS}}{\Delta Q_{source}} = \frac{(T_h - T_c) \Delta S}{T_h \Delta S} = 1 - \frac{T_c}{T_h}$$

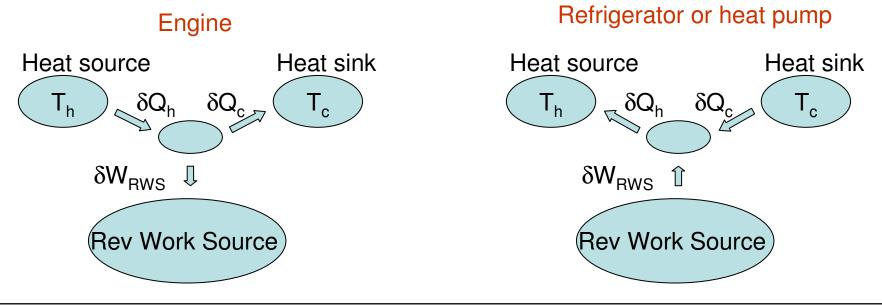
Notes

В

Engine, refrigerator, heat pump

Heat engine can run in direct and reverse cycles.

If it runs in the reverse cycle, work is done to transfer heat from the cold to the hot system (refrigerator, heat pump).



Real versus Ideal Engines

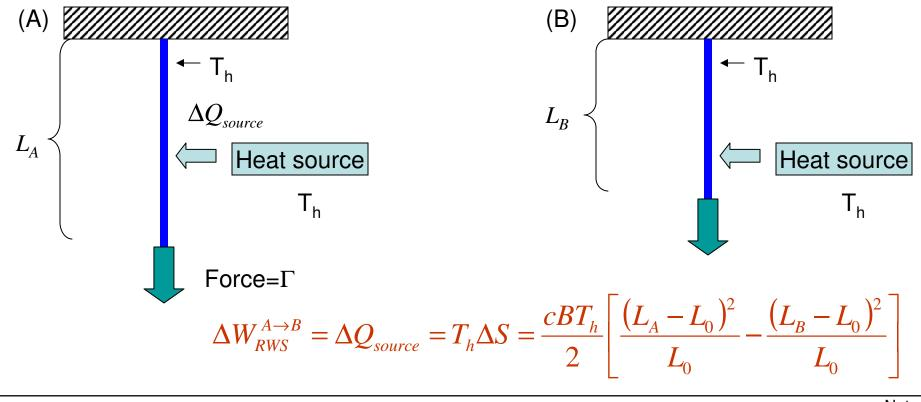
Completely reversible engines are impossible to realize due to friction and other loss mechanisms.

Even if such engines were realizable, they would generate very little power since they have to employ very slow quasi-static processes in order to be reversible.

The reason why reversible engines are slow is because they employ heat transfer between bodies of the same temperature. Since heat flow is proportional to the gradient of temperature (non-equilibrium thermodynamics result), the flow of heat in the reversible engine has to be infinitely slow.

Real engines are always irreversible and thus have lower efficiency compared to the reversible engines.

Carnot Cycle: Isothermal Contraction – a very slow process



Endoreversible Engine

To transfer heat fast in real engines, we need to employ irreversible processes.

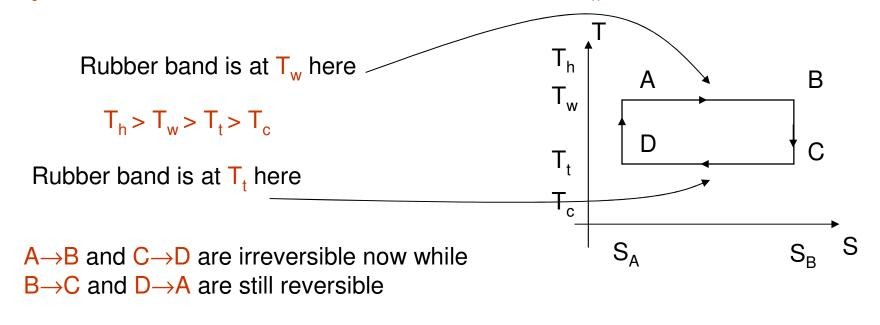
An example of such an engine is endoreversible engine.

For endoreversible Carnot engine, the isothermal processes are done at a temperatures T_w and T_t that are higher than the temperature of the heat sink T_c but lower than the temperature of the heat source T_h .

Since for both isothermal processes, the temperature difference between the heat source/sink and the working body of the engine is non-zero, the isothermal heat transfer processes are not infinitely slow.

Endoreversible Engine

For endoreversible Carnot engine, the isothermal processes are done at a temperatures T_w and T_t that are higher than the temperature of the heat sink T_c but lower than the temperature of the heat source T_h .

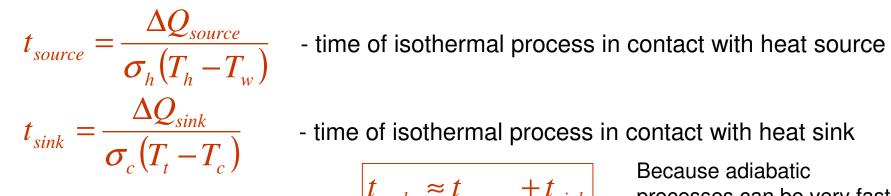


Endoreversible Engine Analysis

Non equilibrium thermodynamics results for heat flow rate:

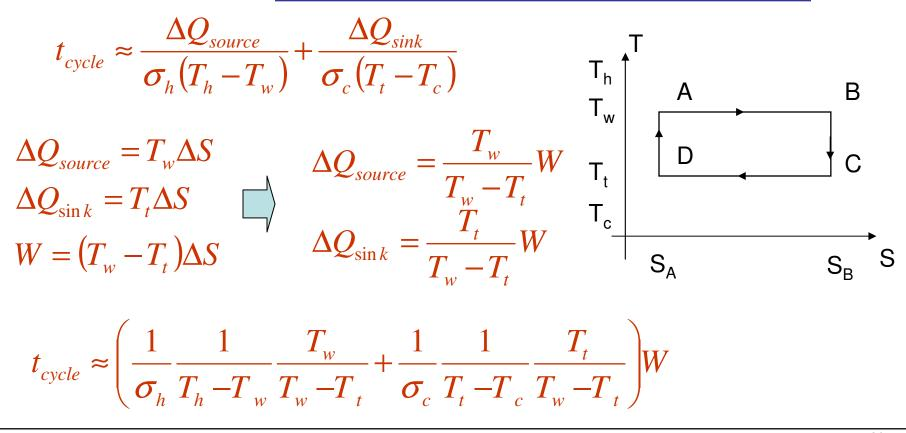
 $\frac{\partial Q}{\partial t} = \sigma(T_1 - T_2) \qquad \text{where } \sigma \text{ is heat conductivity}$

From this equation we can calculate time of the isothermal processes of the endoreversible engine



 $t_{cycle} \approx t_{source} + t_{sink}$ Because adiabatic processes can be very fast

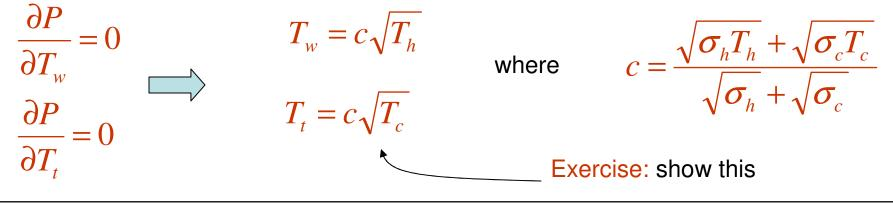
Endoreversible Engine Analysis



Maximum Endoreversible Engine Power

$$P = \frac{W}{t_{cycle}} = \left(\frac{1}{\sigma_h} \frac{1}{T_h - T_w} \frac{T_w}{T_w - T_t} + \frac{1}{\sigma_c} \frac{1}{T_t - T_c} \frac{T_t}{T_w - T_t}\right)^{-1}$$

To find maximum power delivered, we need to maximize P with respect to T_w and T_c



Maximum Endoreversible Engine Power

Substituting
$$T_w = c\sqrt{T_h}$$
 $T_t = c\sqrt{T_c}$

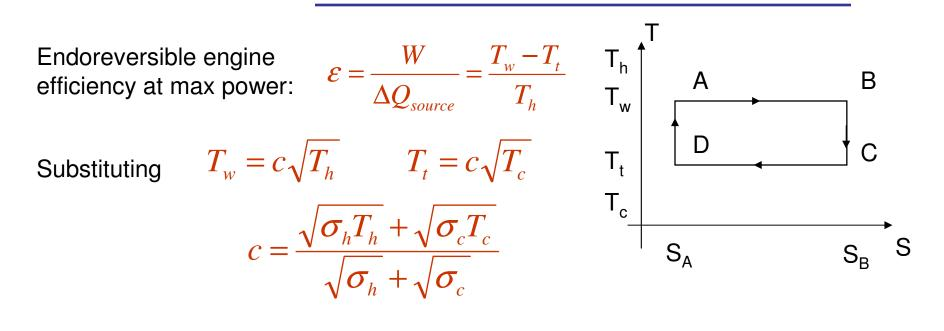
into

$$P = \frac{W}{t_{cycle}} = \left(\frac{1}{\sigma_h} \frac{1}{T_h - T_w} \frac{T_w}{T_w - T_t} + \frac{1}{\sigma_c} \frac{1}{T_t - T_c} \frac{T_t}{T_w - T_t}\right)^{-1}$$

we obtain the maximum power delivered by endoreversible engine

$$P_{\max} = \frac{W}{t_{cycle}} = \sigma_h \sigma_c \left(\frac{\sqrt{T_h} - \sqrt{T_c}}{\sqrt{\sigma_h} + \sqrt{\sigma_c}} \right)^2$$

Endoreversible Engine Efficiency



We obtain:

 $\mathcal{E} = 1 - \sqrt{\frac{T_c}{T_h}}$ Not how this expression does not depend on the values of thermal conductivities!